

Edition 2023

Self-Drilling Rock Bolting System






ELEBAR™-SD



Table of Content



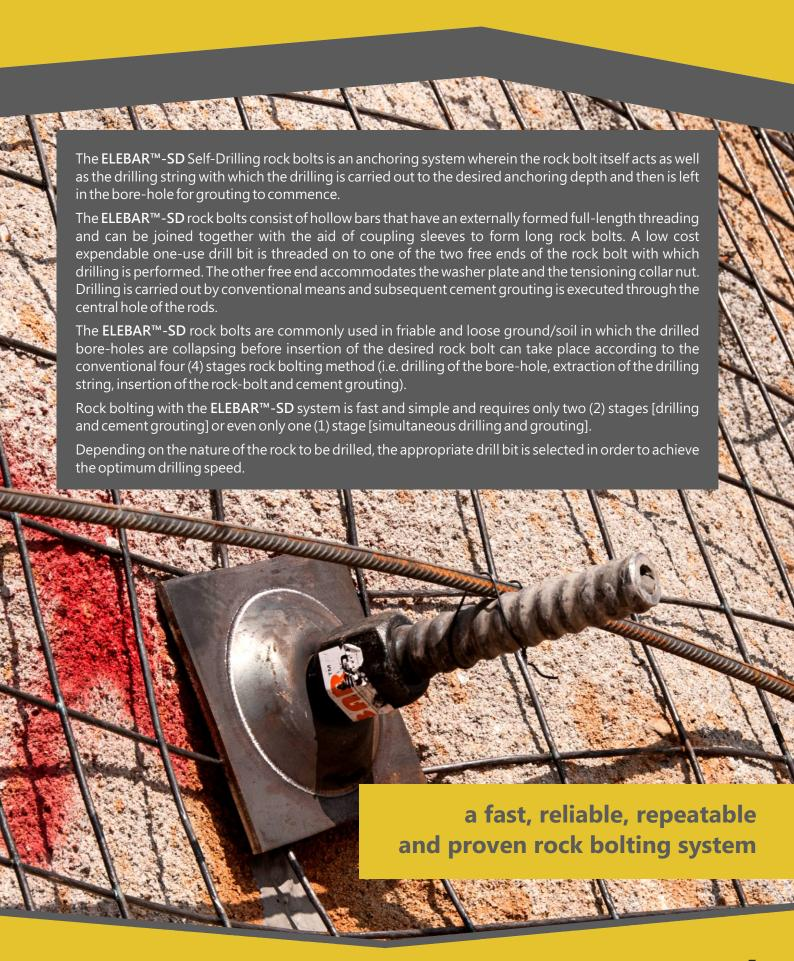
Introduction	4
System description	5
Applications	6
Main components	7
ELEBAR™-SD technical specifications	8
ELEBAR™-SD drill bit models	10
ELEBAR™-SD drill bit coding	11
ELEBAR™-SD drill bit portfolio	12
ELEBAR™-SD parts	13
ELEBAR™-SD system accessories	14
ELEBAR™-SD anchorage parts	15
ELEBAR™-SD installation methods	16
ELEBAR™-SD installation equipment	18
ELEBAR™-SD grouting equipment	21
ELEBAR™-SD testing equipment	23



Introduction



System description



Applications

Tunneling - Underground mining

- radial rock bolting,
- forepoling,
- tunnel entrance preparation/support,
- tunnel face stabilization,
- slope stabilization,

Geotechnics - Civil engineering

- slope/embankement stabilization,
- soil nailing,

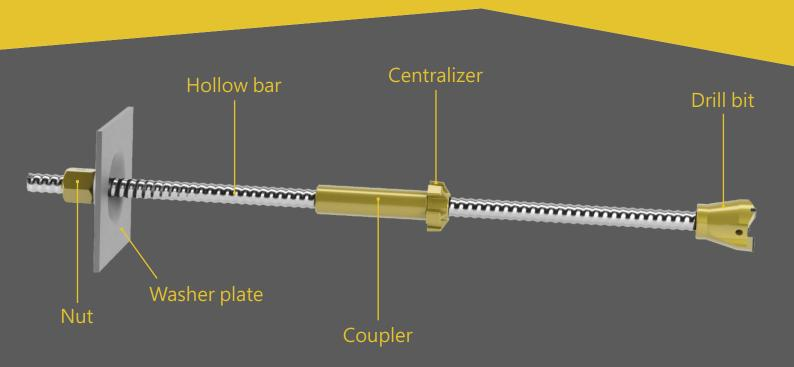
- ground anchoring (temporary SCP or permanent DCP).

Energy projects

- fixing of photovoltaic solar cell panel
- foundation of wind turbines, etc.



Main system components



Hollow bar

Main component of the Self-Drilling Rock-Bolting system. Is a hollow tube featuring an external continous Rope Thread formed by cold-rolling.

- External continuous thread enhances mechanical interlocking with the grout offering very effective ground/rock improvement.
- Industry strandard left-hand Rope-Threads R32, R38 & R51 offer compatibility with common rock-drilling equipment.
- Varying tube thicknesses and material grades offer a wide range of models with mechanical performances ranging from 200kN to 930kN
- Versatile system with connecting bars that can achieve long bolting lengths regardless of rock-drilling machine size.
- Hollow core provides both the path to the drill bit for of the flushing medium but also is acting as the grouting tube when drilling completes.

Anchor nut

The nut provides fixing of the washer plate against the rock surface and enables tensioning of the system. Is available as standard in flat versions or in spherical or domed versions for inclined bore-holes.

Sacrificial drill bit

The component of the Rock-Bolt that enables the Self-Drilling capability of the entire system.

- A wide range of models available to match any kind of soil and rock formation.
- Sizes vary from 51 to 150 mm.
- Low cost hardened steel bits for cost-effective rockbolting.
- Bits with tungsten carbide inserts (widia) are also available for all models to enable drilling in harder and cohesive formations.

Coupler

The component enabling the extension of the system to the desired final rock-bolting length.

- Transfers the rotation and percussive energy to the drilling bit for effective drilling.
- Designed for full load capacity to match the each available model.
- Features a middle stop to ensure adequate threading length is achieved for each connection joint.

ELEBAR™-SD technical specifications



3	BAR™-SD-R32			R32/2S	R32/3S	R32/4S	R32/6S	R32/7L	R32/7S
	Thread type			R32, le	ft hand acco	rding to ISC	10208		
	External diameter, nomin	al	mm			3	2		
	External diameter, actual	OD	mm			31,10	± 0,10		
	Internal diameter [2]	ID	mm	20,5	19,5	18,4	16,5	15,1	13,1
	Cross-section, nominal	Α	mm^2	330	370	410	470	510	595
	Weight, nominal	W	kg/m	2,7	2,9	3,2	3,7	4,1	4,6
	Standard bar length	L	m	1 1.5 2 3 4 ^[1] 6					
	Yield strength	R_{e}	MPa	540	540	540	550	550	550
	Ultimate strength	R_{m}	MPa	680	700	680	680	700	680
	Yield load, typical	F _{P0.2}	kN	180	200	220	260	280	330
	Fracture load, typical	F_{m}	kN	220	260	280	320	360	400
	Colour coding			GREY	BLUE	GREEN	RED	BLACK	WHITE

DADIM CD DOG							
BAR™-SD-R38			R38/7L	R38/8N	R38/9L	R38/10N	
Thread type			F	R38, left hand acco	rding to ISO 1020	8	
External diameter, nomin	nal	mm		3	8		
External diameter, actual	OD	mm		37,80	± 0,10		
Internal diameter [2]	ID	mm	21	18,8	16,6	13,6	
Cross-section, nominal	Α	mm^2	660	750	800	900	
Weight, nominal	W	kg/m	5,2	5,9	6,3	7,0	
Standard bar length	L	m	1 1.5 2 3 4 ^[1] 6				
Yield strength	R_{e}	MPa	540	540	540	550	
Ultimate strength	R_{m}	MPa	680	700	680	680	
Yield load, typical	F _{P0.2}	kN	350	400	450	480	
Fracture load, typical	Fracture load, typical F_m kN			500	540	600	
Colour coding			BLUE	RED	GREEN	YELLOW	

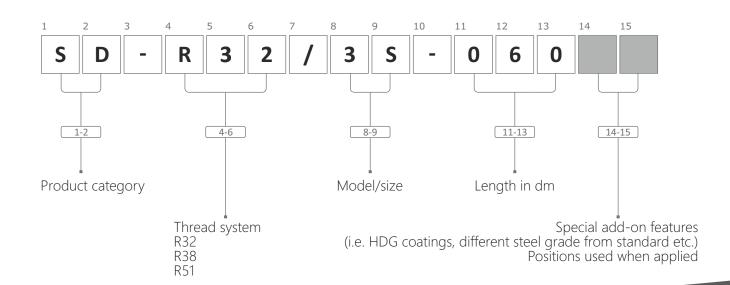
^[1] Available on request (min order 15tons)[2] Calculated value

ELEBAR™-SD technical specifications

	DARIM CR. REA									
3	BAR™-SD-R51			R51/6N	R51/7S	R51/10N	R51/10S			
	Thread type			F	R51, left hand according to ISO 10208					
	External diameter, nomin	al	mm		5	1				
	External diameter, actual	OD	mm		49,80	± 0,10				
	Internal diameter [2]	ID	mm	35	32,2	27,8	26			
	Cross-section, nominal	Α	mm^2	810	975	1.210	1.335			
	Weight, nominal	W	kg/m	6,4	7,7	9,5	10,5			
	Standard bar length	L	m	1 1.5 2 3 4 ^[1] 6						
	Yield strength	R_{e}	MPa	550	550	530	550			
	Ultimate strength	R_{m}	MPa	680	680	660	700			
	Yield load, typical	load, typical F _{P0.2} kN			540	640	730			
	Fracture load, typical F _m kN			550	660	800	930			
	Colour coding			BLUE	RED	GREEN	YELLOW			

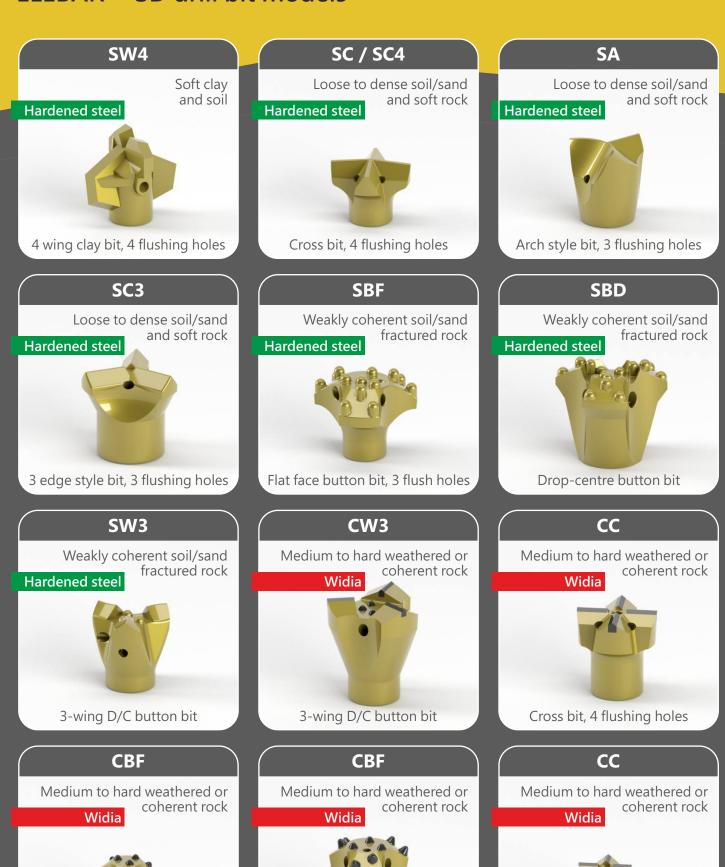
^[1] Available on request (min order 15tons)

guide to coding system



^[2] Calculated value

ELEBAR™-SD drill bit models



Flat face button bit

Flat face button bit

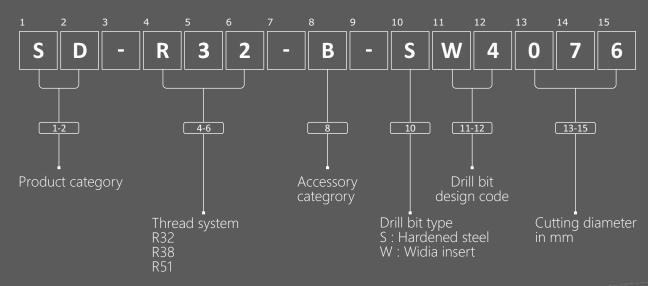
Cross bit, 5 flushing holes

ELEBAR™-SD drill bit coding



drill bits to match any rock you are drilling

guide to coding system



ELEBAR™-SD drill bit portfolio


				Diam	eter	(mm)							Diam	eter	(mm)		
		51	76	90	100	110	130	150			51	76	90	100	115	130	150
SW4	R32		✓	✓	✓	✓	✓		SW3	R32		✓	✓				
1	R38		✓	✓	✓	✓	✓	☑	F	R38		✓	✓				
	R51					✓	✓	✓	-	R51			✓				
sc	R32	✓	✓	✓	V				SA	R32	✓	✓					
81	R38		✓	✓	V	V				R38							
	R51				✓	✓				R51							
SBF	R32	✓	✓	V	✓				SBD	R32					V		
	R38		✓	✓	✓					R38					✓		
1 mg	R51				✓		✓	✓		R51					✓		
SC3	R32		✓	✓		V			CC / CC3	R32	✓	✓	✓				
	R38		✓	✓		✓				R38		✓	✓			V	
	R51			✓		✓				R51			✓			✓	
SW3	R32		✓	✓					СВБ	R32	✓	✓	V				
9.1	R38		✓	✓						R38		✓	✓	V	V	V	
	R51			✓					0 0	R51		✓	✓	✓	✓	✓	✓

- : Available as standard, typically stocked item
 - : Available upon order


☑ : Possible with use of drill bit adapter

Drill bit adapters

Drill bit adapters enable the use of drill bits with larger thread to be used with bars of smaller thread diameter. However, this kind of choice should be restricted to limited use and preferably for loose ground.








Part Nr.	Description	Weight
SD-R32-A-DBR38	R32 x R38	0,11 kg
SD-R38-A-DBR51	R38 x R51	0,13 kg
SD-R32-A-DBR51	R32 x R51	0,24 kg

ELEBAR™-SD parts



Hexagonal nuts


Part Nr.	Thread	Design type	Height	Key size	Hemispherical seat	Weight
			H (mm)	SW (mm)	HS (mm)	kg
SD-R32-N-H46L45	R32	FLAT, MACHINED	45	46	-	0,37
SD-R32-N-H46L45X	R32	FLAT, CASTED	45	46	-	0,37
SD-R32-N-H46L45T	R32	FLAT, MACHINED HD	45	46	-	0,37
SD-R32-N-D46L50	R32	DOMED, MACHINED	50	46	56	0,52
SD-R38-N-H50L60	R38	FLAT, MACHINED	60	50	-	0,51
SD-R51-N-H75L70	R51	FLAT, MACHINED	75	70	-	0,70
SD-R51-N-H75L70T	R51	FLAT, MACHINED HD	75	70	-	0,70

Couplers



Part Nr.	Thread	Design type	Length	Diameter	Weight
			L (mm)	D (mm)	kg
SD-R32-C-42F160	R32	STANDARD w/STOP, MACHINED	160	42	0,80
SD-R32-C-42L160X	R32	STANDARD w/STOP, CASTED	160	42	0,80
SD-R38-C-52L180	R38	STANDARD w/STOP, MACHINED	180	52	1,40
SD-R38-C-52L220	R38	STANDARD w/STOP, MACHINED	220	52	1,80
SD-R51-C-63L140	R51	STANDARD w/STOP, MACHINED	140	63	1,15
SD-R51-C-63L200	R51	STANDARD w/STOP, MACHINED	200	63	1,90


ELEBAR™-SD system accessories





Part Nr.	Thread	Centering diameter	Weight
		D (mm)	kg
SD-R32-K-S5072	R32	72	0,20
SD-R38-K-S5090	R38	90	0,40
SD-R51-K-S5090	R51	90	0,75

Plastic basket type centralizers




Part Nr.	Thread	Centering diameter	Weight
		D (mm)	kg
DSP-A320-0075	R32	75	0,05
DSP-A320-0090	R32	90	0,06
DSP-A320-0110	R32	110	0,08
DSP-A320-0130	R32	130	0,10
DSP-A400-0090	R38	90	0,07
DSP-A400-0110	R38	110	0,09
DSP-A400-0130	R38	130	0,11
DSP-A500-0110	R51	110	0,10
DSP-A500-0130	R51	130	0,12
DSP-A500-0150	R51	150	0,14

Ring eye nuts




Part Nr.	Thread	Internal opening	Weight
		(mm)	kg
SD-R32-N-R50127	R32	60	0,90
SD-R38-N-R60127	R38	60	1,20

ELEBAR™-SD anchorage parts



Washer plates

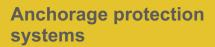
Bearing plates are available in flat or domed forms, in square, round or diamond shape geometries. The centre hole can be machine chamferred to house dome nuts. Depending on choices, it is possible to achieve articulation up to 15 degrees in all directions.



Angle compensation constructions

Angle compensation constructions can be made to customer or to project designer requirements.

Bearing plates can be incorporated into the design.



Anchorage protection systems can be fitted if requested by design. The KP type cap system is bolted onto the bearing plate.

The system features a UV resistant cap with 3 threaded plugs that provide access to the internal compartment in case greasing operations are to be carried out without being necessary to remove the entire cap assembly.

A large gasket provides hermetical sealing ensuring a high quality protection level.

Caps in short and long height versions are available to ensure fitment up to 280mm bar protrusions.

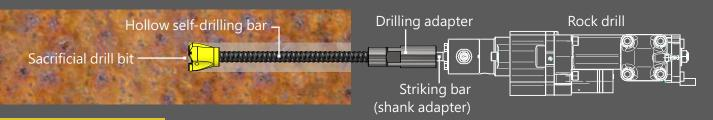
ELEBAR™-SD installation methods

Standard self-drilling installation

Drilling to final rock-bolt length and subsequent grouting

Stage 1

Percussion rotary drilling of 1st hollow bar with the chosen drill bit type and size. Flushing water or air is injected through the shank adapter and exits from the drill bit.




Stage 2

In case rock bolt length is longer than the 1st bar, a 2nd hollow bar is connected and drilling is continued. This step is repeated until all required bars are connected.



Stage 3

After reaching final rock bolt length, drilling tools are removed. A grouting adapter is connected to the protruding hollow bar end and grouting takes place.

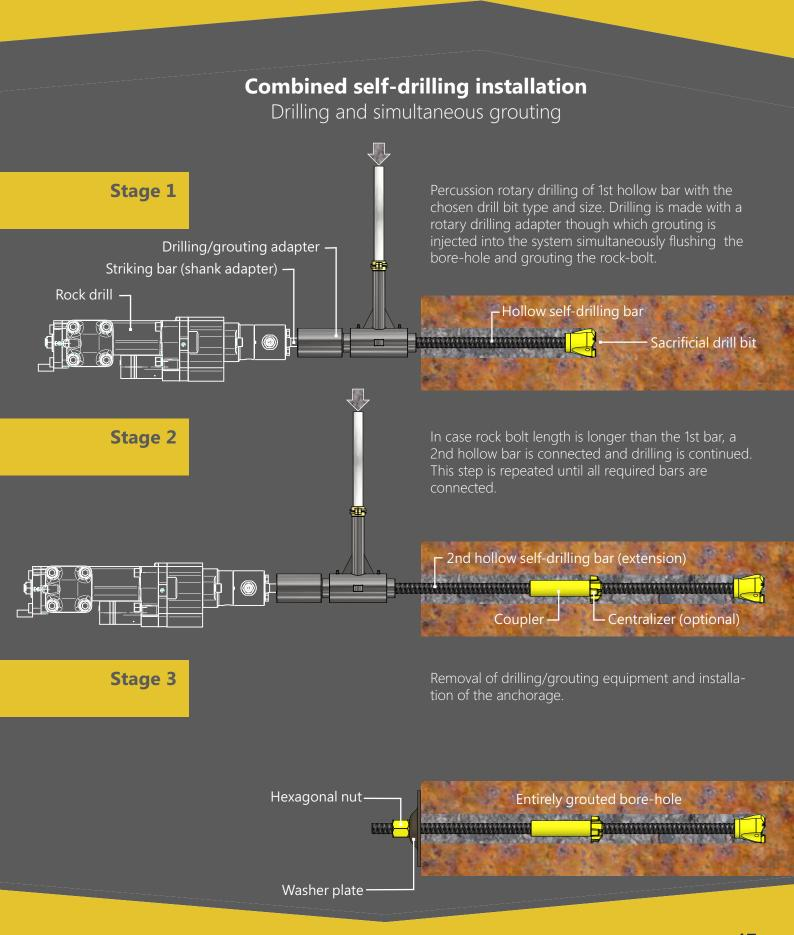


Stage 4

Removal of grouting equipment and installation of the anchorage.



ELEBAR™-SD installation methods



ELEBAR™-SD installation equipment Drilling adapters

Drilling adapters



Part Nr.	Thread Connections	OD D1/D2	Key size SWxH	Length L	Weight
		mm	mm	mm	kg
CS-R32F-R32F-2L	R32 F x R32 F	45	-	170	1,3
CS-R32F-R38F-1L	R32 F x R38 F	55	-	210	2,0
SD-R32-A-R38F20-10	R32 F x R38 F	68/50	SW60x30	200	5,5
SD-R32-A-R38F40-10	R32 F x R38 F	68/50	SW60x30	400	10,0
CS-R32F-T38F-3L	R32 F x T38 F	55	-	210	2,0
SD-R32-A-T38F20-10	R32 F x T38 F	68/50	SW60x30	200	5,5
SD-R32-A-T38F40-10	R32 F x T38 F	68/50	SW60x30	400	10,0
SD-R32-A-T45F20-10	R32 F x T45 F	68/50	SW60x30	200	5,4
SD-R32-A-T45F40-10	R32 F x T45 F	68/50	SW60x30	400	9,9
SD-R32-A-T51F20-10	R32 F x T51 F	68/50	SW60x30	200	5,3
SD-R32-A-T51F40-10	R32 F x T51 F	68/50	SW60x30	400	9,8
CS-R38F-R38F-3L	R38 F x R38 F	58	-	190	2,2
CS-R38F-T38F-3L	R38 F x R38 F	56	-	190	1,9
SD-R38-A-T38F21-10	R38 F x T38 F	68/50	SW60x30	210	5,6
CS-R38F-T45F-3L	R38 F x T45 F	58	-	190	2,2
SD-R38-A-T45F21-10	R38 F x T45 F	68/58	SW60x30	210	5,7
SD-R38-A-T51F22-10	R38 F x T51 F	68/58	SW60x30	220	7,5
SD-R51-A-T45F23-10	R51 F x T45 F	68/60	SW60x40	230	7,2
SD-R51-A-T51F24-10	R51 F x T51 F	68/60	SW60x40	40	8,0

A variety of standard drilling adapter models are available to suit most common requirements.

The adapters are manufactured from 42CrMo4 alloy steel subsequently case hardened for extra thread durability.

Entire range of the internationally standardized threads used in percussion-rotary drilling are available, such as R32, R38, T38, T45 and T51.

Custom models can be manufactured upon demand.

ELEBAR™-SD installation equipment Combined drilling & grouting adapters

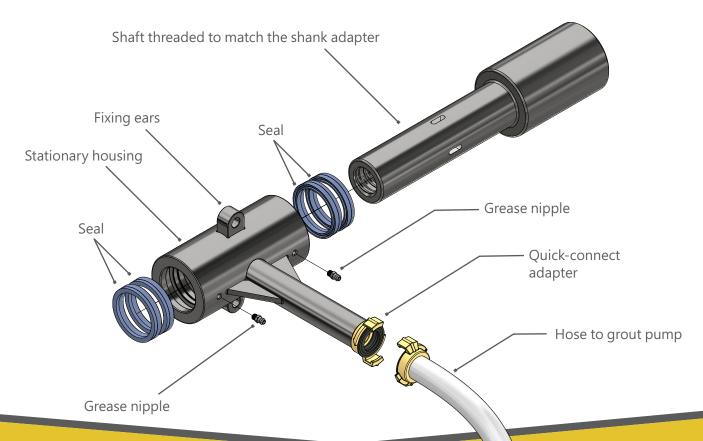


Percussion-rotary drilling & grouting adapter swivel

The Percussion-rotary drilling adapter is a specially engineered device that enables the simultaneous drilling and grouting operation as schematically described in page 17. The adapter is connected directly to the rock drill shank adapter and transfers the percussion and rotation to the drill bit while a non-rotating sleeve provides the inlet of grout to enter the system.

The adapter is a carefully build to provide productive operation with minimal maintenance with no grout losses. It is made to various sizes to match entire ELEBAR™-SD rock bolt range and can be fitted with any type of the internationally standardized threads used in percussion-rotary drilling such as R32, R38, T38, T45 and T51.

Custom models can be manufactured upon demand.

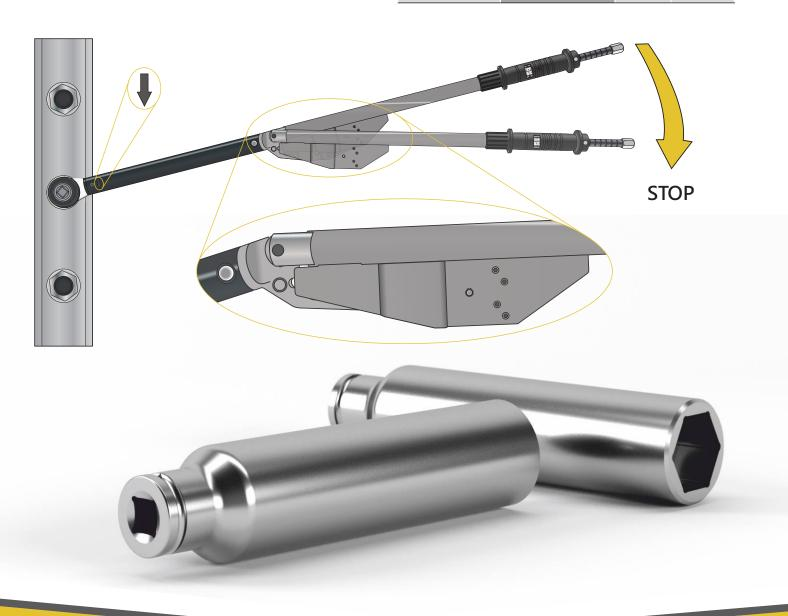


ELEBAR™-SD system installation tooling Rock bolt nut torque wrenches

ELEBOR S.A. offers a range of heavy duty, industrial use, torque wrenches suitable for torque tensioning ELEBAR™-SD rock bolts. The list of tools includes a complete range of extended hexagonal sockets to suit the various types and sizes of ELEBAR™-SD nuts.

The equipment is available for sale or rental.

Range	Part Nr.	Length	Weight
Nm		mm	kg
150 - 700	TT-NOR-TW4R	910	6,3
200 - 800	TT-NOR-TW4AR	1.250	6,4
300 - 1.000	TT-NOR-TW5R	1.475	7,3
700 - 1.500	TT-NOR-TW5AR	1.475	10,4
900 - 2.000	TT-NOR-TW6R	1.920	13,0



ELEBAR™-SD installation equipment Grouting plants



ChemGrout® grouting pumps & plants

ELEBOR is the exclusive distributor of U.S. ChemGrout®.

A complete line of grouting pumps or complete grouting plants are available to satisfy the most demanding grouting operation task.

Various types and sizes of grout pumps are available to cover a wide range of discharge pressures and pump grout volumes.

The range of pumps includes:

- piston grout pumps,
- progressive cavity pumps,
- double acting plunger pumps.

DM21/11 portable grout pump



- on-board electrical panel
- 5.5kW (7.5HP) electric motor
- depending on chosen rotor/stator set, flow rates from 20 to 60 liter per minute can be achieved
- depending on injection material characteristics, pumping distances up to 60m can be achieved
- hopper loading capacity of 60 kg
- unit is supplied with complete water system
- discharge valve with pressure gauge
- unit is supplied with 22m cable & remote control
- supplied with 20m grouting hose
- CE certified unit



ELEBAR™-SD installation equipment Grouting accessories

Static grout adapters

Grout adapter is a handy device to speed-up the post-grouting of the installed self-drilling rock bolt.

The roughened knurled surface aids gripping and hand-rotation threading by the operator onto the protruding end of the hollow bar.

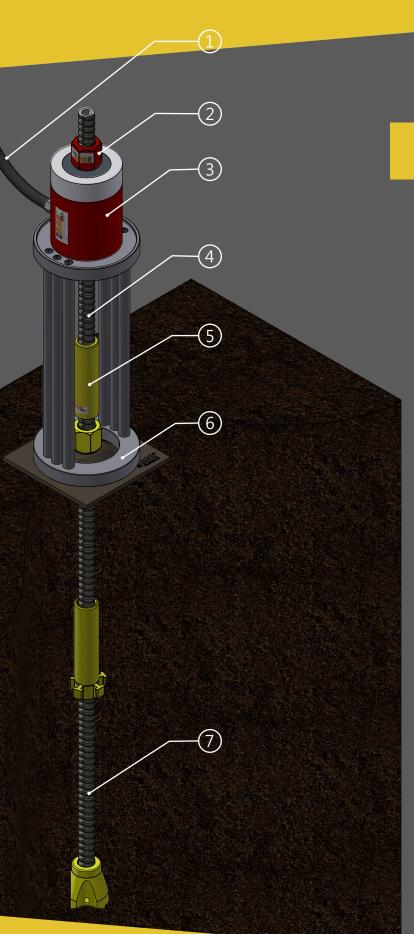
The adapter is supplied with a quick connector fitting that makes coupling with the injection hose fast and leakage-free.

Other type and size of quick connector coupler fixings can be supplied upon request.



Part Nr.	Thread	Quick coupling	Weight
			kg
SD-R32-A-G1IN	R32	Geka style 1"	3,06
SD-R38-A-G1IN	R38	Geka style 1"	2,79
SD-R51-A-G1IN	R51	Geka style 1"	2,16

ELEBAR™-SD testing equipment



ELEBAR™ pull testing equipment

A complete range of testing apparatus is available to perform pull-out tests in all types and sizes of installed ELEBAR™-SD self-drilling rock-bolts.

The main system components are:

- a hollow hydraulic cylinder (size matching the capacity of the bolt to be tested)
- a hydraulic pump (manual operated or electric driven)
- a manometer for monitoring the applied load
- a hydraulic hose with quick connection fittings
- a resting base bolted to the hydraulic cylinder providing the necessary room for rock-bolt elongation during the pull-out testing
- a set of accessories including an extension rod of suitable length, test coupler and nuts.

Cylinder capacity	Model Name	Center hole	Piston Stroke	Metric tons at 700 bar	Weight
tons		mm	mm	mm	kg
30	RH302	32,9	63,5	28,8	11,6
30	RH306A	32,5	149,2	28,8	9,9
30	RH306	32,5	152,4	28,8	17,7
50	RH503	42,5	76,2	49,3	21,2
60	RH603	54,0	76,2	55,9	27,2
60	RH606	54,0	152,4	55,9	35,4
100	RH1003	79,4	76,2	93,5	52,2

- * Other sizes of cylinders are available both in single action and double action versions. A : Aluminium version
- 1. High pressure hose
- 2. Locking nut
- 3. Hollow hydraulic cylinder
- 4. ELEBAR™ -SD extension bar
- 5. ELEBAR™ -SD coupler
- 6. Modular ELEBAR™ cylinder resting base
- 7. ELEBAR™ -SD-R installed rock-bolt



ELEBOR S.A.

1 Pindou str. & 17 Poseidonos ave., GR-183 44 Moschato

Athens, Hellas

Tel.: +30 210 94 00 006 Fax: +30 210 94 00 566 e-mail: info@elebor.gr



www.elebor.gr

